HESTA tax transparency report

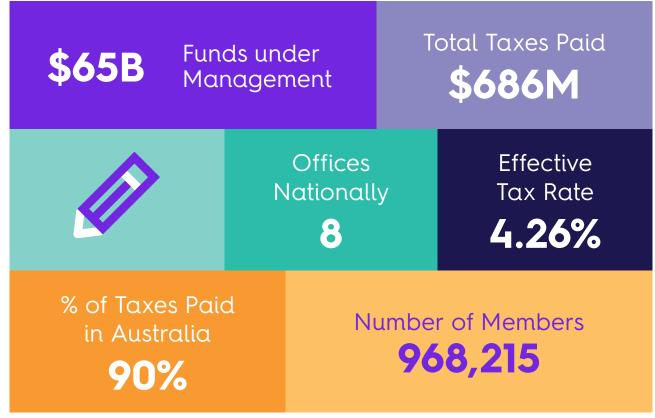
for the year ended 30 June 2022



At HESTA, we invest in and for people who make our world better.

Super with impact is the positive outcome we create by supporting our members to face the future with confidence, being a gutsy advocate for a fair and healthy community, and delivering investment excellence with impact.

More than 950,000 members entrust HESTA with their money. So together, we invest over \$65 billion in savings to create brighter futures.



* Approximate figures for the year ended 30 June 2022

About this report

We take our compliance with tax obligations seriously which is why we are committed to being transparent with our members and the community regarding our tax affairs.

During Financial Year 2022, ending 30 June 2022, HESTA paid approximately \$686 million of taxes on behalf of our members in both Australia and overseas jurisdictions.

The Tax Transparency Code (The Code) is a set of principles and standards developed by the Board of Taxation in 2016, to help guide the public disclosure of various tax information.

This report is designed to provide insight into HESTA's:

- tax strategy and governance arrangements; and
- extensive contribution of taxes paid.

This report is published on a voluntary basis and is part of our commitment to improved tax disclosure to our members and other interested parties.

In adopting The Code, we are mindful of the complexities around tax. We have tried to balance The Code's disclosure requirements with keeping this report simple and easy for the reader to understand.

Superannuation funds and taxation

Australian Superannuation Funds are taxed in a unique manner compared to other similar retirement systems around the world.

In Australia, superannuation is taxed in three different stages:

- contributions received from members
- investment earnings generated for members in the accumulation phase
- a limited number of benefits paid to members or their beneficiaries.

Globally, most other Organisation for Economic Co-operation and Development (OECD) countries only tax benefits. In Australia, we typically pay tax on the below:

Contributions

Most employer contributions on behalf of members are taxed at 15%*.

Member contribtions from pre tax dollars are also taxed at 15%.

Generally no contributions tax applies to after tax contributions or rollovers from other super funds.

Investment earnings

Income earned within the fund (also known as investment earnings) is generally taxed at 15%. Practically, this tax rate is reduced by franking credits, foreign tax offsets and capital gains tax discounts.

Investment earnings of members in the pension phase are generally not subject to any tax. However, these members still benefit from franking credits.

Withdrawals

The taxation of withdrawals from super or benefit payments can be complex.

There may be instances where some payments attract tax — this will depend on numerous factors such as the recipient's age, type of benefit received and components of the benefit.



*Members that earn in excess of \$250,000 may be required to pay an additional 15% tax on their contributions. Additionally, if members do not provide their TFN, their contributions will be taxed at 47% (2022 financial year). The above information is for illustration purposes only.

In addition, we also pay Foreign Income Tax, Goods and Services Tax (GST), Fringe Benefits Tax (FBT), withholding tax in relation to employee salaries and payroll tax in each of the 6 states and 2 territories we operate in.

Total Amount of Taxes Paid in FY2022 (\$M)

Types of Tax	Amount Paid (\$M)	Driven By
FBT	0.30	Employee Benefits
Payroll tax	4.10	Employee Salaries
Net GST Paid	7.30	Acquisition of goods and services
 Taxes relating to employee salaries 	22.90	Employee Salaries
 Taxes relating to member benefit payments 	28.10	Benefit payments to members
Foreign Income Tax	65.20	Foreign investment returns
 Income Tax Paid on Investment Income and Contributions 	557.70	Assessable Contributions, Transfers-In and Investment returns
Total Taxes Paid	685.60	

*For the year ended 30 June 2022



Tax strategy and governance

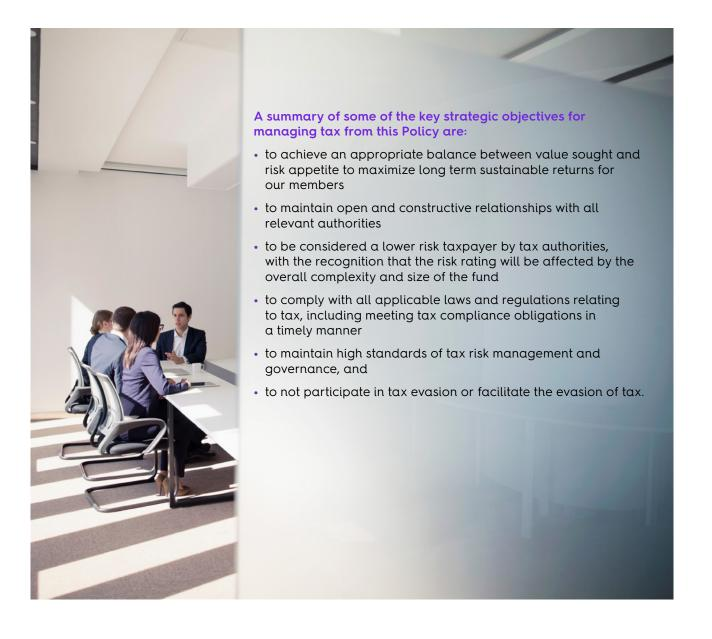
We are committed to strong corporate governance policies and practices, which are fundamental to our success. Our approach to tax is based on integrity and transparency, which is embedded in the key overarching principles that govern our tax risk framework.

We actively consider our social, regulatory and fiduciary obligations to pay the right amount of tax, in the right jurisdiction, at the right time and the need to be transparent in the management and conduct of our tax affairs.

Tax Laws are complex and are subject to broad interpretation. Taxation issues and their outcomes are highly dependent on their facts. HESTA consistently applies the relevant tax law to ensure that it pays the right amount of tax. If the Australian Taxation Office (ATO) has a different interpretation of the tax law, HESTA works closely with the ATO to reach a considered agreement on a reasonable application of the law.

Our General Manager of Tax reports on the operation and effectiveness of the tax framework to the Chief Financial Officer who then flows this information through to the Chief Executive Officer directly, and the HESTA Board via the Finance Audit and Compliance Committee. We have a good track record of cooperation and transparency with the ATO and we are considered a key taxpayer by the ATO, i.e. HESTA is a participant in the ATO's Top 1,000 Tax Performance Program.

Our approach to tax management and governance is outlined in HESTA's internal Tax Management Policy (Policy).



Tax risk management

At HESTA, we believe that the identification and management of risk is central to achieving our strategic objectives and our purpose of making a real difference to the financial future of every member.

Our risk management framework guides how we manage risk across the organisation. Tax risks are identified, evaluated and managed in accordance with this framework, with risk categories approved by the HESTA Board. Examples of these tax risks include the risk of not maintaining accurate and timely financial data for tax and failure to budget appropriately for tax. Our appetite for tax risk is set to "minimise" which means that we take reasonable steps to manage the risk.

Our attitude to tax planning


We manage our tax affairs on a 'no surprises basis'. We are committed to paying our fair share of taxes in all jurisdictions in which we operate. We assess the tax implications of all transactions before committing to them and we ensure that adequate controls and processes are in place to meet all our ongoing tax and compliance obligations.

We invest both within Australia and globally. To gain access to these global opportunities and maximise the long-term sustainable returns for our members, we also invest into collective investment vehicles which aggregate funds from different investors.

Some of these pooled vehicles are situated in low or no tax rate jurisdictions for legal or commercial reasons. This will sometimes mean that no tax or low tax is paid in the location where the funds are aggregated. Tax is generally paid where the assets and investment activity are located, as well as when this income is brought back into Australia, with an offset for eligible foreign tax paid.

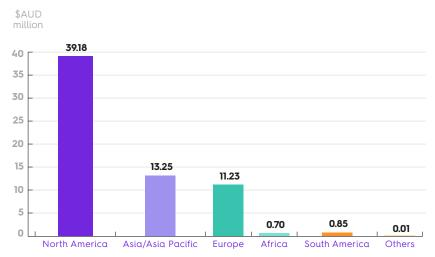
Overseas taxes

Due to the global nature of our investments, we pay tax in foreign jurisdictions.



A summary of the foreign taxes paid by HESTA during the 2022 financial year is shown in the chart below:

Foreign Taxes Paid By Region (\$M)



* For the year ended 30 June 2022



Our relationship with the tax authorities

We maintain an honest, open, and transparent relationship with the Australian Taxation Office (ATO) and with tax authorities in all relevant jurisdictions.

By engaging early with the ATO and other revenue authorities, we aim to minimise the risk of disputes which might attract additional taxes, penalties, and costs. As a key taxpayer we cooperate with the ATO and proactively engage with them where necessary. We seek to build and develop our relationship with the ATO that is constructive and based on mutual respect.

Where appropriate, we engage in consultation with the ATO on tax matters either directly or as a collective with other Industry superannuation funds or representative bodies. We do this with a focus to either improve existing processes or comment on proposed changes that are open for consultation.

HESTA is a participant in the ATO's 'Top 1,000 Tax Performance Program'. The program forms part of the ATO's 'Justified Trust' initiative, and examines the taxpayer's tax governance, its approach to meeting tax compliance and tax accounting obligations, and its management of tax risks arising from not only transactions but also emerging issues affecting the superannuation industry as a whole. The objective of the program is to enhance market transparency within the community and ensuring that the largest Australian businesses (including superannuation funds) are paying the right amount of tax.

Tax reconciliations

Australian Accounting Standards require an entity to calculate and disclose various tax balances, including its tax expense for the period. Below is a reconciliation of the accounting profit before tax to the tax expense to demonstrate the relationship between accounting profit and tax expense and explains, numerically, why tax expense does not equal 15% of accounting profit.

The Australian Accounting Standards for superannuation funds also require income from investing activities to be shown separately from member related activities, as outlined in the table below:

Reconciliation of accounting income to income tax expense – 2022 Financial Year

2022 Financial Year Reconciliation of accounting income to income tax expense (\$M)	Income statement	Change in members' benefits	Total
Accounting Income	-2,710	6,722	4,552
Prima facie income tax expense (taxed at the superannuation rate 15%)	-326	1,008	683
Adjusted for the tax effect of the following items:			
Non-assessable member contributions		-151	-151
Non-assessable transfers in from other superannuation funds		-199	-199
Non-assessable group life insurance proceeds		-10	-10
Capital gains tax concession, tax-exempt capital gains and capital gains tax adjustments	133		133
Exempt current pension income	23		23
Franking credits and foreign tax offsets	-334		-334
Over provision for income tax relating to the prior year	34		34
Others	15		15
Income tax expense	-455	649	194
Effective tax rate for income tax expense (after adjusting amounts which are non-assessable/non-deductible)			4.26%

Effective Tax Rate (ETR)

HESTA's effective tax rate is calculated as total income tax expense, divided by the sum of net investment income and contribution income. There are several factors that can affect the ETR in a given year, including long term capital gains, franking credits, foreign income tax offsets, exempt current pension income and non-taxable member contributions or rollovers.

HESTA's ETR was 4.26% for the year ended 30 June 2022 down from 9.1% in the previous year. The reduction in the ETR from the previous year can be largely attributed to an increase in both franking credits and non-assessable member contributions received during the 2022 year. The franking credit increase was driven by HESTA's participation in a number of off-market share-buybacks, which provided significant franking credits as a part of the transaction. In regard to member contributions, there are certain types of contributions received by superannuation funds that are not subject to income tax (such as personal superannuation contributions where the member has not claimed an income tax deduction, contributions made on behalf of a spouse, government co-contributions and rolled-over superannuation benefits).

	2022 Financial Year	2021 Financial Year
HESTA's Effective tax rate	4.26%	9.10%

Reconciliation of income tax expense to income tax paid – 2022 Financial Year

The Australian tax law and Australian Accounting Standards contain different rules regarding the timing of when amounts may be assessable income or deductible expenditure. These differences give rise to temporary differences, which are recognised in deferred tax expense.

Reconciliation of income tax expense to income tax paid	Income statement	Change in member benefits	Total
(\$M)	(\$M)	(\$M)	(\$M)
Income tax expense	-455	649	194
Unrealised gains movement	458		458
Accrued income and expenses	-5		-5
Under/over provision for income tax relating to the prior year	-89		-89
Income tax paid - 2022 Year	-91	649	558

contact us

hesta@hesta.com.au | 1800 813 327 | Locked Bag 5136, Parramatta NSW 2124 | hesta.com.au

Issued by H.E.S.T. Australia Ltd ABN 66 006 818 695 AFSL 235249, the Trustee of HESTA ABN 64 971 749 321. This information is of a general nature. It does not take into account your objectives, financial situation or specific needs so you should look at your own financial position and requirements before making a decision. Past performance is not a reliable indicator of future performance. You may wish to consult an adviser when doing this. Before making a decision about HESTA you may wish to consult an adviser when doing this. Before making a decision about HESTA products you should read the relevant product disclosure statement (call 1800 813 327 or visit hesta.com.au (or a copy), and consider any relevant risks (hesta.com.au/understandingrisk).